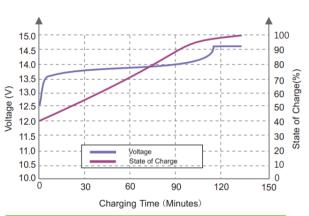


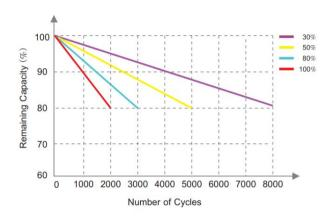
Different Rate Discharge Curve(25℃)

14.0 13.2 12.4 11.6 10.8 10.0 9.2 0 20min 40min 60min 2h 5h 10h Discharge Time

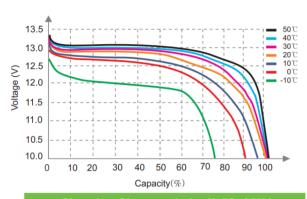
State of Charge Curve(0.5C, 25°C)



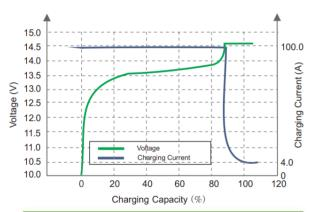
Different DOD Discharge Cycle Life Curve(0.5C)



Different Temperature Discharge Curve(0.5C)



Charging Characteristics(0.5C, 25℃)



Different Temperature Self Discharge Curve

