LUMPKIN COUNTY HIGH SCHOOL JROTC PROGRAM "CURAHEE"



2001 Indian Drive Dahlonega, Georgia 30533 (706) 864-6186 ext 20716



LCHS-JROTC-SAI 16 JULY 2024

MEMORANDUM FOR RECORD

SUBJECT: Letter of Instruction (LOI) Lumpkin County High School Mountain Raider Challenge Competition, 7 September 2024. Starting time is 0900 hours.

- 1. Purpose: This LOI outlines the Lumpkin County High School Tomahawk Invitational Mountain Raider Challenge competition in Dahlonega, GA.
- 2. Scope: The Lumpkin County Raider Challenge Competition is designed to:
 - a. Offer cadets a physically demanding competition
 - b. Promote a competitive spirit among the participants.
 - c. Develop respect, discipline and self-esteem among cadet.
 - d. Develop teamwork, leadership and decision-making.
 - e. Foster camaraderie among Georgia Raider Teams.
- 3. Specifics: There will be a total of six events with a ten-person team competing.
 - a. Team 5K: 10 members per team will compete in the 5K challenge. (Annex B)
- b. One Rope Bridge: Each ten-person team must construct a one-rope bridge across a span of approximately fifty feet. All team members and equipment must cross the bridge without touching the ground. You must bring your own Swiss seats, Ropes and Snap links. (Annex C)
- c. Mountain Top Rescue: Each ten-person team will carry an undetermined amount of weight and other items, negotiating various obstacles through a designated course. (Annex D)
- d. HMMWV Pull: Each ten-person team will pull a HMMWV 100 feet. After the HMMWV pull crosses the finish line, the team will pick up an assortment of equipment, run the equipment along a designated course, and return it back to the starting point.
- e. Obstacle Course: Each ten-person team must negotiate various obstacles. Obstacles may include: The Modified Weaver (with safety mats below), the Vault, the Low Crawl, the High Wall, the Horizontal Ladder, and Incline Wall. (Annex F)
- f. Beast Events: Each ten-person team must negotiate a resetting course consisting of a tire flip, bear crawl, sprint, crab walk, and water can relay. (Annex G)

GENERAL INFORMATION

1. The competition will be held at Lumpkin County High School, 2001 Indian Drive, Dahlonega, GA 30533. **All team Captains** *must* **be present at 0800** for the team brief located under the pavilion behind the end zone of the football field.

All events will start at or near the Football Stadium and NOT the rear of the high school. Make sure you look at the diagram of the event.

- 2. Graders will be from Army National Guard Recruiting Battalion, Active Duty Service Branches Recruiting, and UNG Cadets that have already completed basic training with assistance from our Curahee Battalion cadets.
- 3. Each team will consist of ten members and two alternates. All members must be currently enrolled in the JROTC program. Schools may enter 1-team in each category; all male, mixed team, or female (Riverside Military Academy is allowed to have two competitive male teams since they do not have females to make a mixed or female team). Mix teams must have at least four females competing. If there is room and time allows, we may permit a "B" team to participate and be considered in the competition.
- 4. OCP/ACU uniform with boots and without Blouse will be worn for all events except for Team 5K Challenge.
- 5. After the 5k challenge, team captains will meet and will participate in a random drawing of starting locations for the competition. Once the starting location is drawn, the team will travel to that event and start the competition. The teams must travel in sequence until all events have been completed. The rotation of the events will be as follows:
 - a. Obstacle Course
 - b. Mountain Top rescue
 - c. Beast Events
 - d. One Rope Bridge
 - e. HMMWV Pull

For example: If your team pulls HMMWV as your first event, the next event will be Obstacle Course followed by Mountain Top rescue and so on.

- 6. Each team must have a release from liability form and a team roster. These forms will be turned in by team captains at check in. Teams that do not provide the waivers will not be able to compete.
- 7. National Guard Recruiters, Active duty Recruiters, and UNG Cadets, with the assistance from Curahee Battalion cadets, and Instructors will grade events. All scoring equipment will be provided. Coaches may have to score other events if necessary. CW3 Johnson will handle any disputes during the competition. MAJ Moran will be working in the Operations and Tracking room.

SUBJECT: Letter of Instruction (LOI) Lumpkin County High School Mountain Raider Challenge Competition, 7 September, 2024.

- 8. Competition will start at or near 0900 hours on 7 September, 2024.
- 9. Coaches/ team captains will receive a scoring packet at the awards ceremony.
- 10. A concessions stand will run the day of the meet offering, drinks, food and snacks.
- 11. In case of a points tie in a division, the team with the fastest "Beast Event" time will be proclaimed the winner.
- 12. For questions or concerns, please contact MAJ Moran at jeffrey.moran@lumpkinschools.com or by phone at 706-864-6186 ext. 20716.

10 Encls

1. Annex A Campus/Event layout 2.
Annex B 5k Team Challenge 3. Annex C
One Rope Bridge

4. Annex D Mountain Top Rescue 5.

Annex E HMMWV Pull

6. Annex F Obstacle Course 7.

Annex G Beast Events

- 8. Event Score Cards
- 9. General Release and Authorization of medical care
- 10. Team Registration form

Jeffrey W. Moran JEFFREY W. MORAN MAJ (R), US Army Senior Army Instructor

SUBJECT: Letter of Instruction (LOI) Lumpkin County High School Mountain Raider Challenge Competition, 7 September, 2024.



SUBJECT: Letter of Instruction (LOI) Lumpkin County High School Mountain Raider Challenge Competition, 7 September, 2024.

Annex B

TEAM 5K CHALLENGE

- 1. 5K individual cross-country run will traverse along a designated course throughout the campus. Teams will be picked randomly and will start in that order. The SAI starting the event will call the school to the starting line and all teams will come forward. Coaches from that team will be required to time your teams and record the time on the scorecard before turning it into the 5K desk. When the coach is ready with timer the SAI will say "GO" and time will start. There will be three laps and the teams will finish where they started.
- 2. Uniform will be, running shoes, appropriate shorts, and t-shirt/sweatshirt, or appropriate school or ARMY PT gear. OCP/ACU bottoms, team T-Shirt, and running shoes. Boots will be allowed but are not recommended.
- 3. This is a TEAM RUN and all team members must maintain an interval of **NO MORE** than 10 meters throughout the run or the team will be disqualified. The time will stop when the last person on the team crosses the finish line.
- 4. If you have multiple teams, they will all start at the same time by school. Team coaches will keep time of their teams and turn the times into the check-in desk when complete.
- 5. Awards will be awarded to the top three teams in each category.

Annex C

ONE ROPE BRIDGE

- **1. Rope Bridge:** Reference FM 3-97.61 and TC 90-6-1 (Military Mountaineering-2002) for construction details. Follow this MOI and the attached score sheet for penalties. Below is some basic guidance for common conflicting methods for constructing a rope bridge. Please note the items in **bold**. These are in no particular order.
- a. Distance between poles is 52 feet for all teams. Dead space will begin seven feet from both anchor points. All team members and equipment must start behind the nearside anchor point.
 - b. Teams will only get one shot at completing the Rope Bridge. No redo's.
- c. If a Cadets back touches the ground while crossing they <u>will not</u> be penalized. If their feet or hands touch the ground, they will be penalized <u>if the judge deems they</u> are pushing off to gain an advantage.
- d. Aussie Seats and Swiss Seat refer to the FM and TC. (square knot with overhand knot w/ 4" pig tails). Knots will only be inspected for safety.
- e. The Far-Side Raider ties an end of the line bowline w/overhand knot or figure 8 and snaps in before crossing into the (dead zone) and is **belayed across the dead zone** (no figure 8 across the body). Belaying means someone is controlling the rope in both hands and watching the raider cross.
- f. **The near-side construction**; A wireman's knot or figure 8 slip knot on a bite is the only Transport Tightening System authorized. Snap links can be used to aid in the disassembly of the knots. **The snap-links may not be used as a speed tigtener.** Be prepared to tie your near or far side knot after your rope bridge is complete should the judge request it.
- g. Once the transport knot is complete it **must be connected back to the bridge** rope with two snap links or one steel snap-link. When it is connected, the snap-links must have opposite gate openings as per the diagram. Snap-links cannot be used as speed tighteners.
- h. The far-side must be secured **with two round turns and two half hitches** with or without a quick release or a **tensionless anchor knot** with a minimum of four wraps around far-side anchor.
- i. The transport tightening system is secured to the anchor using two round turns and two (2) half hitches with or without a quick release. Either way it must have a 4 inch pig tail. The half hitches do not have to pass around all ropes between the anchor point and the wireman's knot or figure 8 on a bite. No raider can be snapped in to the one rope bridge until the construction is complete.
- j. Near Side Raider disassembles the transport system on the near-side. He/she can tie a bowline w/overhand in the end of the bridge rope or use the existing Wireman's or Figure 8 loop and secures the snap-link on his/her waist harness. **The Near Side Raider is then belayed across the obstacle by Raiders on the far-side.**

SUBJECT: Letter of Instruction (LOI) Lumpkin County High School Mountain Raider Challenge Competition, 7 September, 2024.

- k. As long as the Raider belaying has two hands on the rope and is looking at the near and far side raider cross the dead zone no penalties will be assessed.
 - I. Refer to Rope Bridge Score sheet for additional guidance.
- 2. Uniform will be OCP/ACUs, boots and T-shirts.
- 3. A rope bridge that fails will result in that team being disqualified.
- 4. Awards will be awarded to the top three teams in each category based on time.

Annex D

MOUNTAIN TOP RESCUE

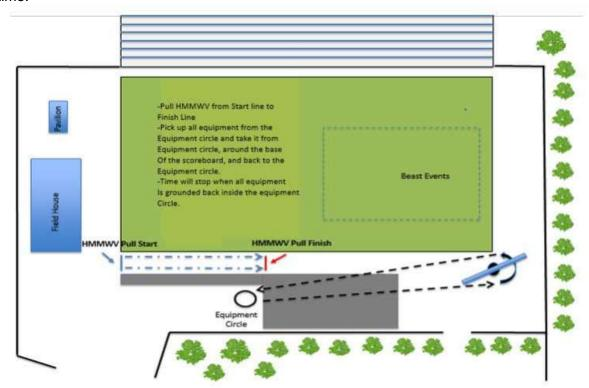
- 1. Mountain Top Rescue
- a. Each ten-person team will run a predetermined course. The course includes paved and gravel roads that traverse up and down very steep terrain.
- b. Coaches are allowed on the course to take pictures and motivate their team but not to assist.
- c. Each team will carry a stretcher with injured person (weighted duffle bag) and their assigned equipment. The duffle bag must be pre-tied on the litter by the team after the start of the event. The team can organize themselves in any manner they want to negotiate the course but the weighted duffle bag, and ONLY the weighted duffle bag, can be carried on the litter.
- d. All equipment must be carried at all times and not touch the ground; equipment cannot be dropped, dragged or thrown at any time on the course. Any equipment dropped will result in a 10 second penalty per item. If the litter is dropped for any reason a 1-minute time penalty will be added to the overall team time **SO PROCTECT YOUR INJURED PERSON**.
 - e. A briefing will be given at the start point to explain the route.
- f. Uniform will be OCP/ACU bottoms, boots, and OCP/ACU top OR no top and team T-shirt.
- g. Scoring will be based on total time to negotiate the course by the team. All equipment must cross the finish line for the time to stop. Equipment will not be allowed to be thrown or dropped, (10 second time Penalty per item per occurrence).
- h. Awards will be awarded to the top three teams in each category based on time.

Annex E

HMMWV PULL

1. HMMWV Pull

- a. All ten team members will compete in the HMMWV pull. A 50 foot rope will be attached to the front of the HMMWV for teams to use. Cadets will not be allowed to touch the HMMWV at any time. The 50 foot rope will have a marker streamer that is tied to the rope approximately 10 feet from the front of the HMMWV. No cadet will be allowed to pull between the streamer and the front of the HMMWV.
- b. After the pull has been accomplished, the team will pick up and carry all prepositioned equipment located at the end of the first pull from the equipment circle. They will move as a team around the designated route and back to equipment circle. The team will put the equipment back in the circle and time will stop when all equipment is back in the equipment circle.
 - c. The team with the fastest overall time wins the event.
- d. Awards will be awarded to the top three teams in each category based on time.



ANNEX F

OBSTACLE COURSE

1. Obstacle course:

- a. All ten members of the team must attempt all of the obstacles on the course. If a team member bypasses the obstacle a 1-minute time penalty will be added the total team time per person/per obstacle for attempting to bypass an obstacle.
- b. All ten members of the team must successfully complete the obstacle to receive a rubber band.

For Example:

- -If a team gets to the ladder and all members get across from beginning to end without anyone falling, the team will receive a rubber band.
- -If a team is negotiating the ladder and one of the team members cannot get across and falls and cannot get across from beginning to end, the team will not receive a rubber band.
- b. Once the entire team has successfully completed an obstacle, the team captain will receive a rubber band to go around the wrist. It is the responsibility of the Raider team to secure the rubber bands of all successfully completed obstacles. If a Raider loses a rubber band, he/she will not receive credit for completing an obstacle.
- c. Teams will be scored on the amount of accumulated rubber bands (Max is 6), then overall time.
- d. Awards will be awarded to the top three teams in each category based on accumulated rubber bands, then overall time.

For Example:

- -The team with all 6 rubber bands and the fastest overall time after assessing penalties will win.
- -If a team with 5 rubber bands has an overall faster time after assessing penalties than a team with 6 rubber bands...The team with 5 rubber bands and the slower time will be the declared the winner.
- 2. Uniform will be OCP/ACU's, blouses or team t-shirt and boots. Gloves are authorized.

SUBJECT: Letter of Instruction (LOI) Lumpkin County High School Mountain Raider Challenge Competition, 7 September, 2024.

3. Obstacles:

a. The Modified Weaver (with safety mats beneath):



The modified weaver is an event that is very technique based for success. Due to this and the fact that many schools do not have access to a weaver, we are modifying the event to make it more competitive.

Team members will start the negotiation of the modified weaver one person at a time (once the person in front is started the next person can begin). They will traverse up one side and down the other using either a bear crawl (hands first and front of the body facing the ground) or crab walk (feet first and front of body facing skyward) technique, going over each beam and dismounting at the end. All team members must complete the event and team captain receive his or her rubber band before moving on to the next obstacle.

b. The Vault:




All team members will go over each vault. You cannot go around or under the vaults. All team members must complete all vaults and the team captain must receive his or her rubber band before beginning or moving on to the next event.

c. Uphill Belly-Crawl:



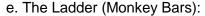
All team members must belly crawl under the web of ropes from the start to the finish. The team will not move on to the next event until all members have completed the Uphill Belly-Crawl and the team captain has received his or her rubber band showing successful completion of the event by all team members.


d. 14 Foot High Wall:



All Cadets must successfully get over the wall as quickly as possible. A maximum of 3 cadets are allowed on the top platform to assist others over the wall. All other cadets that have negotiated the wall will either be on their way down the ladder or on the ground just beyond the wall. The team will not move on to the next event until all team members have negotiated the wall and the team captain has received his or her rubber band showing successful completion of the event by all team members.

- -A sling rope or belt MAY be used to get your **LAST** team member over the wall
- -There will be a 5 Minute time limit to the Wall and time will start when the first person starts to negotiate the wall.





To negotiate the Ladder properly each team member must get onto the starting blocks, traverse underneath the bars while at least touching each bar, stand on the finish blocks, and dismount the obstacle.

DO NOT fail to at least touch each bar of the ladder.

ALL TEAM MEMBERS MUST AT LEAST ATTEMPT TO CROSS THE LADDER

If a team member falls while attempting the ladder, it will be the choice of the team as to whether that individual will attempt to negotiate the obstacle again and possibly receive a team completion rubber band, or move on for a possible better time but not receive a team completion rubber band.

SUBJECT: Letter of Instruction (LOI) Lumpkin County High School Mountain Raider Challenge Competition, 7 September, 2024.

f. Incline Wall:



Front View





All team members will go up the incline and drop down the other side (approximately 8' tall). Team members can help each other down so as not to get hurt. You cannot go around the wall. After all team members get over the Incline wall and the team captain receives his or her rubber band showing successful completion of the obstacle by all team members, they can move on to the next obstacle.

ANNEX G

BEAST EVENTS

- 1. The Beast events will consist 4 stations that will work in a relay type of format. The course re-sets itself to be as time efficient as possible. The concept of the event is as follows:
- 2. The team will be split into two groups of 5 cadets, and lined up at a left and right starting line. When the start is given, the time will begin and the first person in each line will begin the course in opposite directions (clockwise and counter-clockwise). They will negotiate the same events in opposite order which will re-set the course for the next two to begin. The next person will begin as the person currently on the course crosses the finish line and tags the next person. When all team members have completed the course and the last person crosses the finish line, the time will stop. The overall time minus any penalties will be the time for record.

3. Tire Flip:

a. Each member of the team will flip a tire from a designated start point 3 times in the fastest time possible. The tire must be flipped not rolled. If a Cadet fails to flip the tire successfully 3 times before moving on to the next event there will be 1 minute penalty to the overall time for each occurrence.

4. Bear Crawl:

a. Each member of the team will bear crawl from the starting point to the finish point. The cadet must go under PVC bars positioned at the start and finish points. If a cadet fails to go under the PVC bars, stands up, or goes outside the course, he/she will have to do it again. If a cadet hits the PVC bars upon entering or exiting, he/she will be assessed a 10 second penalty for each occurrence.

5. Crab Walk:

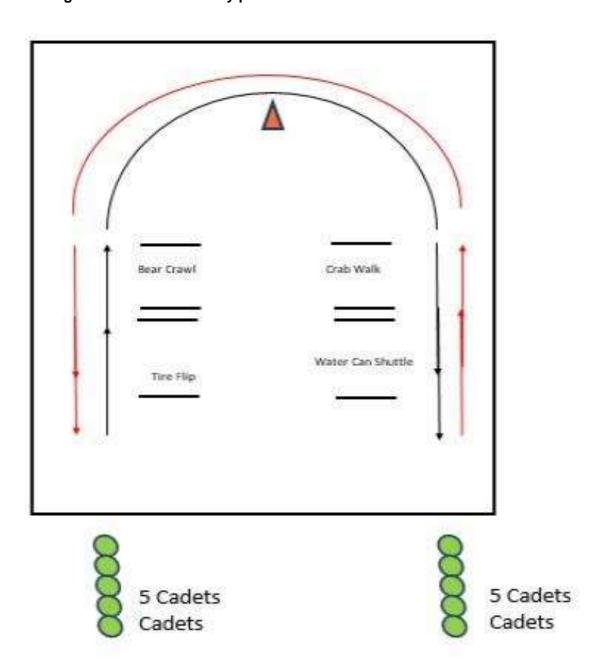
a. a. Each member of the team will crab walk (front or backwards) from the starting point to the finish point. The cadet must go under the PVC bars at the start and finish points. If a cadet fails to go under the tape, stands up, or goes outside the course, he/she will have to do it again. If a cadet hits the PVC bars upon entering or exiting, he/she will be assessed a 10 second penalty for each occurrence.

6. Water can shuttle:

a. Each member of the team will carry 4 water cans from the start point to finish point in the fastest time possible. If the cans are dropped or touch the ground between the start point and finish point there will be a 10 second penalty to the overall time for each occurrence. If the cans do not reach the finish line before moving on to the next

event there will be a 10 second penalty to the overall time for each occurrence. There will not be a penalty if water cans fall over as long as they are not thrown or tossed. If the judge thinks they have been thrown or tossed, a 10 second penalty will be assessed to the overall time for each occurrence.

7. Awards will be awarded to the top three teams in each category based on time. **This is a running overall time minus any penalties.**



SUBJECT: Letter of Instruction (LOI) Lumpkin County High School Mountain Raider Challenge Competition, 7 September, 2024.

Team 5K Run Scorecard

School Name:	MALE	FEMALE	MIXED
• Read (Annex D) of the MOI for the	e briefing		
Team's Time:			
Penalties Assessed:			
Overall Time with penalties included	d:		
Team Captains Name:			
Team Captains Signature:			
Grader's Name:			

Obstacle Course Scorecard

Team Name:	MALE	FEMALE	MIXED
• Read (Annex	E) of the MOI for the	briefing	
Team's Time:			
Total numberpossible ba	er of rubber bands the	team has out of 6	
Team Captains N	ame:		
Team Captains Si	gnature:		
Grader's Name:_			

SUBJECT: Letter of Instruction (LOI) Lumpkin County High School Mountain Raider Challenge Competition, 7 September, 2024.

FINAL	TIME.		
FINAL	I IIVI 🗀 .		

SCHOOL:	MALE	FEM	ALE N	<u>/IIX</u> ED
ROPE BRIDGE SCORE SHEET	Time P		# of	Total
	Penalt	y	Penaltie	s
EQUIPMENT/PREPARATION/INSPECTION: 5 MINUTES.				
Improper Aussie Seats on far and near side raiders	NP			
Improper SWISS SEAT; Snap link must surround all ropes and when rotated to the "UP" position, gate opening is "away from Raider"	NP			
Rope improperly laid out. (coiled, back coiled or laid out in a "S" shape is OK)	NP			
CONSTRUCTION OF ROPE BRIDGE				
Far Side Raider –Improper Bowline or Figure 8 when crossing	30 SE	С		
Far Side Raider not clipped in with snap link prior to entering dead zone	30 SE	С		
Far Side Raider not belayed properly across the dead zone	15 SE	С		
Dead zone violation (touching obstacle during loading/unloading, equipment loss)	30 SE	С		
Far Side anchor knot not two round turns w/2 half hitches or tensionless anchor	DQ			
Improper Transport Knot: wireman's knot or figure 8 knot with a bite	DQ			
Failure to use two snap link's or one steel snap link	DQ			
Two snap links in transport knot are not opposed	15 SE	С		
Near-side not secured w/round turn, 2 half hitches with or without quick release	30 SE	С		
CROSSING				
Any Raider hooked up before near side or far side is complete	30 SE	С		
Failure to face rope, mount onto rope w/snap link then rotate body under rope	30 SE			
Dead zone violation (touching obstacle during loading/unloading, equipment loss)	30 SE			
Crossing Raiders FEET or HANDS touch the dead zone to gain an advantage	30 SE			
More than three (3) Raiders clipped into the bridge rope at any one time	30 SE	С		
BREAKDOWN OF ROPE BRIDGE				
Breaking Down rope bridge before last cadet is off rope	30 SE			
Near Side Raider not clipped in with snap link prior to entering dead zone	30 SE			
Near Side Raider not belayed properly across the obstacle	30 SE			
Near Side Raider bowline w/overhand safety or figure 8 incorrect while crossing	30 SE			
Rope or any item left in the dead zone after time is called	30 SE			
Knots left in the Rope after bridge break down and "TIME" is called	30 SE	С		
ADDITIONAL PENALTIES AND NOTES				
Improper markings on rope that are obviously an advantage	DQ			
Coaching from a non-team member	DQ			
Rope Bridge Failure	DQ			
Use of Speed Tighteners (do not twist snap-links)	1 minu	ite		
LESS THAN 8 Raiders CROSS ON BRIDGE	DQ			
Sportsmanship violation (profanity, disrespecting judge, etc)	30 SEC /	DQ		
	Totals:			

Team Captains Name:	
Team Captains Signature:	
ream captains signature	
Grader's Name:	

SUBJECT: Letter of Instruction (LOI) Lumpkin County High School Mountain Raider Challenge Competition, 7 September, 2024.

HMMWV Pull Scorecard

School Name:	MALE	FEMALE	MIXED
 Team must pull HMMWV from the move all equipment from the base of the scoreboard, and will be a running time and state equipment circle. Read (Annex D) of the MOI 	ne equi d back i stop wh	pment circle, nto the circle nen all equipm	around the . The time
Team's Pull Time:	_		
Penalty time :	1		
Overall Time with penalties inclu	ıded:		
	·		_
Team Captains Name:			
Team Captains Signature:			
Grader's Name:			

SUBJECT: Letter of Instruction (LOI) Lumpkin County High School Mountain Raider Challenge Competition, 7 September, 2024.

Mountain Top Rescue Scorecard

Team Name:	MALE	FEMALE	MIXED
 Read (Annex C) of the Note 1 Minute penalty for drop 10 Second penalty for a -Number of penalty for a finish -Number of penalty Team's Time: 	oped Litter_ any dropped Ities for dro any thrown Ities for dro	d items along ppped items:_or dropped it	ems at the
Penalty Time :			
Overall after including pena	Ilties Time:		
Team Captains Name: Team Captains Signature:			
Grader's Name:			

Beast Event Scorecard

School:	MALE	FEMALE	MIXED	
Read (Annex F) of the	MOI for t	he briefing		
Team's Time:				
-Tire Flip Penalties		_		
-Bear Crawl Penalties	S			
-Crab Walk Penalties				
-Water Can Relay Pe	nalties			
Total time of Penalties :				
Overall Time after including	ng penalti	es:		
Team Captains Name:				_
Team Captains Signature:				_
Grader's Name:				

SUBJECT: Letter of Instruction (LOI) Lumpkin County High School Mountain Raider Challenge Competition, 7 September, 2024.

RELEASE FORM LIABILITY

GENERAL RELEASE AND MEDICAL CARE AUTHORIZATION

I/We, the undersigned, hereby grant permission for_	
a legal dependent, to participate in the below listed a JROTC department.	
Type of Activity: Mountain Raider Challenge Meet to at the campus of Lumpkin County High School, Dahl	
I/We do hereby agree to release, and otherwise hold officers and noncommissioned officer instructors, ad administrative officials, and the Lumpkin County Depliability for personal injury, property or other type of laforementioned activity, to me or any of the undersign that .my signature hereunder constitutes a waiver of for any personal injuries, death or property damage of, the hereinabove named parties, and I/We freely a which may result from said activity.	visors, US Army, school partment of Education from any coss which occurs as a result of the gned. I/We understand and agree rights by myself or my estate to sue, caused by, or a result of the activity
JROTC instructors, school, and Lumpkin County officeffort to properly supervise, control, and render safe this competition. This day of, 20	
Emergency Phone:	
Emergency Phone: (Student's	
signature)	
	(Parent's signature)
INSURANCE INFORMATION	
This is to certify that providing coverage for hospital and medical treatment	is covered by insurance nt.
Name of Insurance Company:	
Policy/Certificate Number:	
Printed	
Name of Parent/Guardian	Signature of Parent/Guardian and Date

SUBJECT: Letter of Instruction (LOI) Lumpkin County High School Mountain Raider Challenge Competition, 7 September, 2024.

MOUNTAIN RAIDER CHALLENGE REGISTRATION FORM

1. Our unit, Challenge held at Lumpk September, 2024.	in County High Sch	will at ool, Dahlonega,	tend the Mountain Raider GA. on Saturday, 7
one team per category)	Enclosed is a che	eck (\$100.00 for	female teams. <u>(Limit</u> the first team and \$25.00 be considered as a valid
3. Name of instructor who	will accompany te	ams	·
4. Please <i>mail the registr</i>	ation form and ched	<u>ck</u> to the followin	g address;
	Lumpkin County Army JROTC ATTN: MAJ Mora 2001 Indian Drive Dahlonega, GA 30	n/CW3 Johnson	n

5. If you have any questions or concerns please contact MAJ Moran at jeffrey.moran@lumpkinschools.com or by phone at 706-864-6186 ext#20716.

Jeffrey W. Moran JEFFREY W. MORAN MAJ(R), US Army Senior Army Instructor